APPENDICE

DIAPOSITIVE

Relazione di Mr. Martin Roberts Director Insurance Financial Services Authority-Insurance Division

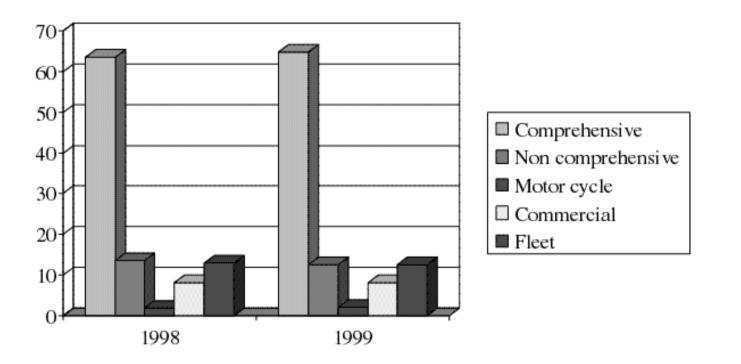
UK Motor Insurance Market Review

Tab. 1 Standard Covers in the UK.

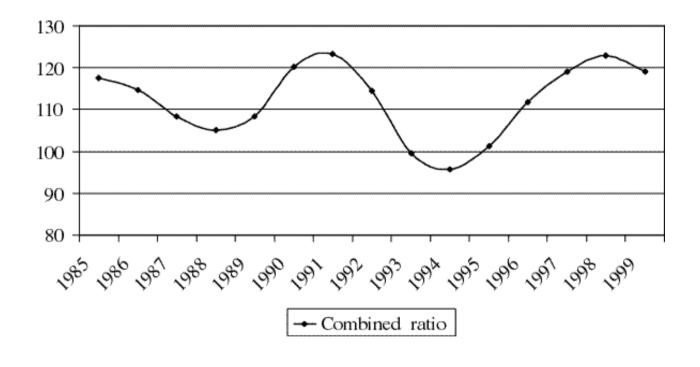
- - Passenger Liability.
 - Third Party Liability.
 - Fire.
 - Theft.
 - Own Vehicle repair costs.
 - Emergency Hospital charges.

- Comprehensive.
 Non-Comprehensive.
 - Passenger Liability.
 - Third Party Liability.
 - (Fire.)
 - (Theft.)
 - Emergency Hospital charges.

Graf. 1 Vehicle years reported (%).

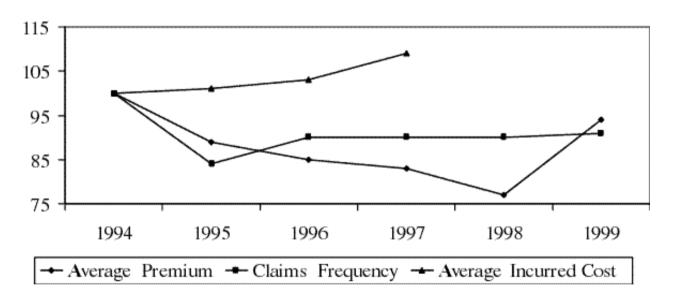


Graf. 2 UK Motor Market Results



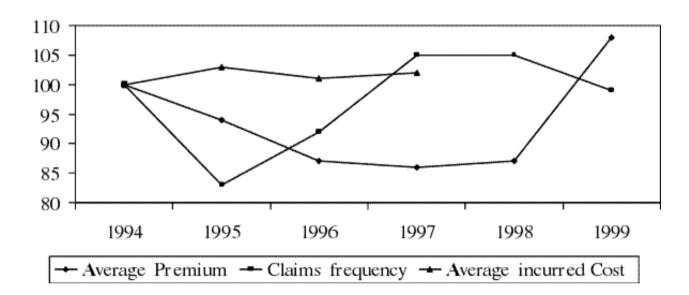
Graf. 3 Market trends





Graf. 4 Market trends

Private Vehicle Non-Comprehensive.



Tab. 2 Costs are rising

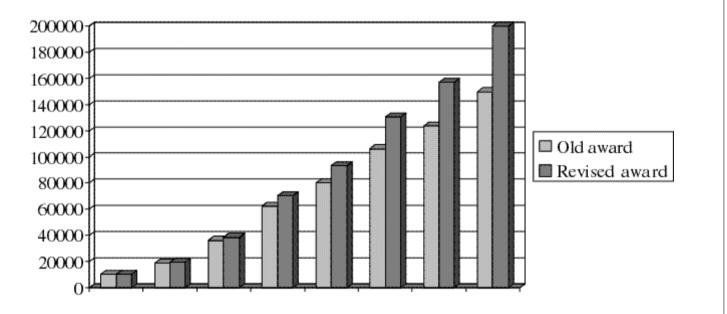
- Bodily Injury payments
- Material damage
- Fraud
- Contingent fee legal arrangements
- Emergency treatment costs
- Recovery of Social Security payments
- Uninsured motorists

Tab. 3 Costs associated with the Market

Bodily Injury payments

- Judicial recommendations
- Medical advances and expectations
- Rehabilitation
- Rights
 - Litigiousness

Graf. 5 Revisions of damage awards.



Tab. 4 Market distribution (now).

Direct Writers.

Direct Sales Force

High Street Brokers

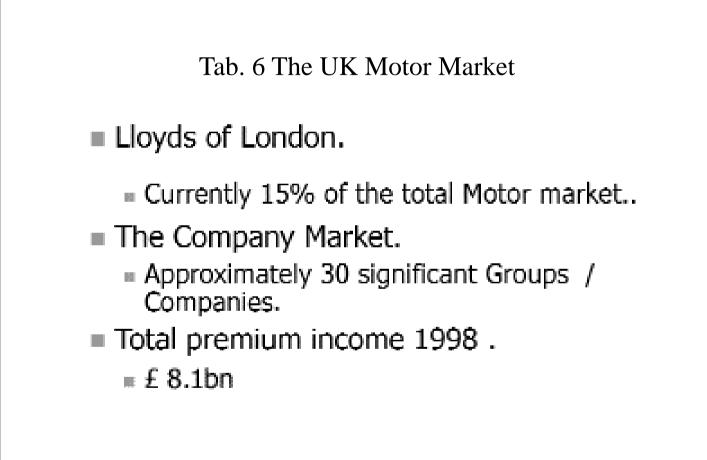
Chains Broker Branches.

Broker Telesales

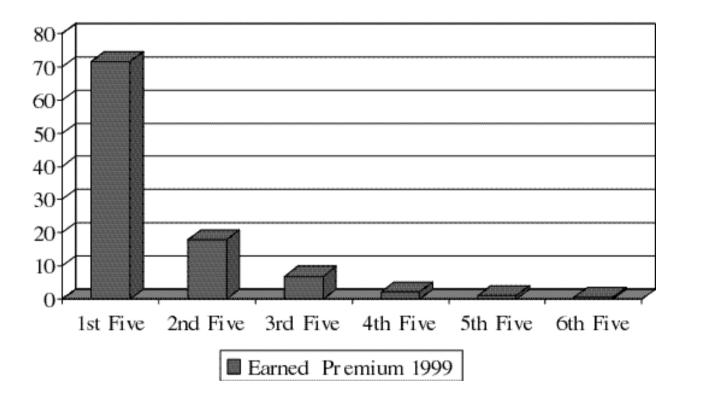
Brand Extenders

Tab. 5 Where is distribution going?

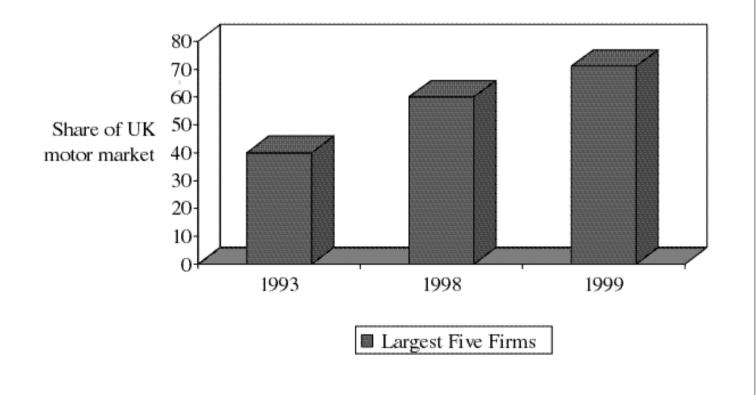
- Direct Writers
- High Street Brokers
- Chains Broker Branches
- Broker Telesales
- White Label Aggregators
- Interactive TV
- Internet



Graf. 6 Share of motor market.



Graf. 7 «Big Five» are getting bigger





Tab. 7 Consolidation continues

- Mergers and Acquisitions
- Withdrawals
- Retrenchment
- Company Failures